
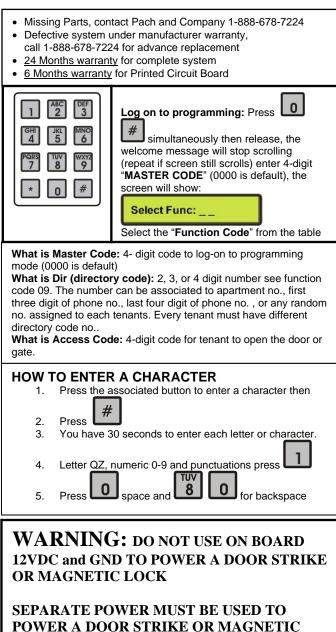
*	Exit program, clear field, reset keystroke.	46	Display system's information
#	Save program	50	Clear memory to factory default
00	Change master code (0000 is default)	51	Enable Phone Bill Must be set to 0
01	Add new tenant	70	Change talk time (010-180 seconds) 60 seconds is default
02	Edit existing tenant	71	Change door open interval (04-99 seconds)
03	Delete existing tenant	72	Invalid code lock-out count (1-9). 3 is default
04	Clear all tenants	73	N/A
05	Manual unlock/lock relay 1 with timer (01-98 hours, 99 hours unlock hold, 00 hours to lock)	74	Enable/disable auto answer. Enable is default
06	Directory Digit Select 2, 3 or 4 digit Default= 3-digit	75	Enable/disable keypad press beep. Enable is default
07	Single or multi system (single is default)	76	Enable/disable speaker beep. Enable is default
08	System ID number (n/a)	77	Enable/disable PBX. Disable is default
10	Edit scrolling message	78	View name and directory
40	Master code mask. Warning: Master code cannot be recovered if masked. Board must be replaced.	91	Total number of tenants. Tenant with no name will not be included



## AeGIS 7000V SERI

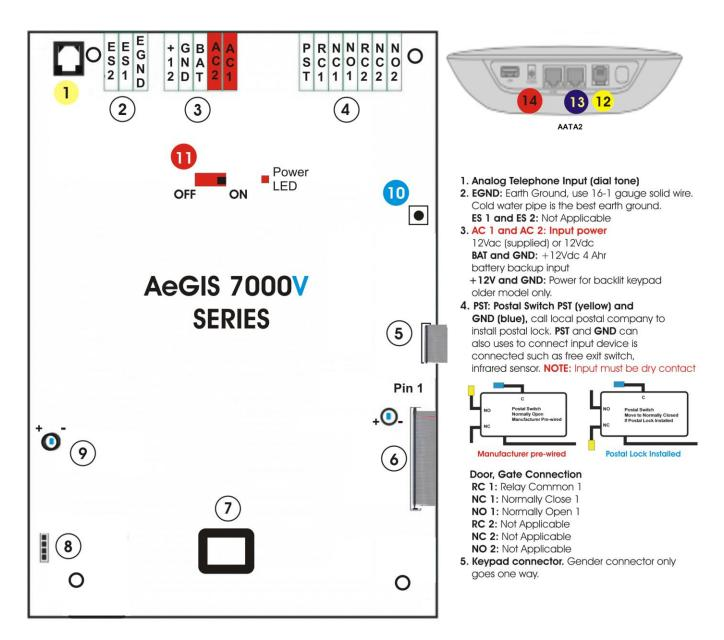
PACH AND COMPANY INC.





LOCK.

**TECHNICAL SUPPORT IS AVAILABLE MON-FRI** 7:00AM-4:00PM PST AT 1-888-678-7224



- LCD Connector Gender connector only goes one way LCD Contrast: Clockwise (-) to decrease, counter clockwise (+) to increase.
- 7. Modem Socket not applicable for 7000V Series.

Activate the QATA2, a small monthly fees and taxes

- 8. Speaker and Microphone Connector.
- 9. Speaker Volume: Clockwise to decrease (-) and Counter Clockwise to Increase (+). Decrease the volume if feedback is heard.

Log on to programming without Master Code. If the Master Code is Masked (Function Code 40), this button is disabled
ON/OFF SWITCH, POWER LED
Telephone Line dial tone conect to 1
Connect to Router or Switch
POWER 5VDC 3.0A, Included

AATA2 ACTIVATION www.ooma.com/activate Nominal monthly fees and taxes required based on zip code.