

Series SWCN electronic vacuum/pressure switches

With digital display High precision, easy to use



- » Compact and lightweight
- » Digital indicator: precised electronic insertion with two separated switch outputs
- » Switching point and hysteresis can be programmed with a membrane keypad
- » Upper and lower limit values can be programmed through two PNP switch outputs

APPLICATIONS:

- electronic vacuum/pressure switch for safety monitoring, optimization of cycle times or energy saving devices;
- it can be installed directly on the gripping point of a handling system;
- setting of the limit vacuum value and continuous vacuum control;
- perfectly suitable for customer needs.

ELECTRIC CONNECTION:

the device is available with hardwired cable of 2 meters or can be supplied with M8 connector.

Accessories and extensions have to be ordered separately. Codes can be found at the end of this section.

GENERAL DATA

Type of pressure/vacuum switch	electronic with polycarbonate housing
Port	with external thread G1/8 and internal thread M5
Display	3 digit display with membrane keypad for the values set up
LED	integrated LED indicators for switching state
Electric connection	with M8 4-pole connector or pre-wired cable of 2 meters



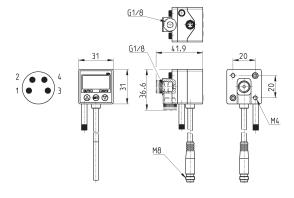
CODING EXAMPLE

SWCN	- V01 - P3 - 2			
SWCN	SERIES			
V01	SET PRESSURE RANGE: V01 = from -1 bar to 1 bar P10 = from 0 bar to 10 bar			
Р3	TYPE OF ELECTRIC CONNECTION: P3 = 2 PNP outputs + 1 analog output 1 - 5 V DC (this version is available with 5-pole cable only) P4 = 2 PNP outputs			
2	ELECTRIC CONNECTION: 2 = cable of 2 meters M = M8 4 pin connector			

Vacuum/Pressure switch Series SWCN



1 = brown (+) 2 = white (OUT 2) 3 = blue (-) 4 = black (OUT 1) Analogic output = orange



Mod.

SWCN-V01-P3-2

SWCN-V01-P4-2

SWCN-V01-P4-M

SWCN-P10-P3-2 SWCN-P10-P4-2

SWCN-P10-P4-M

6.27.02



TECHNICAL DATA

CHARACTERISTICS		
	SWCN-V01 SWCN-P10	
Rated pressure range (set-value)	-1 ÷ 1 bar 0 ÷ 10 bar	
Setting pressure range (it can be displayed on the screen)	-1 ÷ 1 bar -1 ÷ 10 bar	
Withstand (Maximum) pressure	3 bar 15 bar	
Fluid	Air, non-corrosive gases, incombustible gases	
Set pressure resolution: kPa	0,1 -	
MPa Kgf/cm²	- 0,001 0,001 0,01	
bar	0,001 0,01	
Psi	0,01 0,1	
InHg mmHg	0,1 - 1 -	
mmH2O	0,1 -	
Power supply voltage	12-24 VDC ± 10%, ripple (P-P) 10% or less	
Current consumption	≤55mA	
PNP switch output	2 outputs with open collector	
	max. load current of 80mA max. power supply voltage of 24VDC	
	residual voltage ≤ 1V (with load current of 80mA)	
Repeatibility (switch output)	≤ ± 0,2% F.S. ± 1 digit	
Analog output (where foreseen)	$1-5V\pm5\%$ F.S. $1-5V\pm2,5\%$ F.S. ((within the linearity range: $\leq\pm1\%$ F.S.)	
Hysteresis: Hysteresis mode	Adjustable	
Window comparator mode	Fixed (3 digits)	
Response time	≤ 2,5ms (chattering-proof function: 24ms, 192ms and 768ms)	
Output short circuit protection	YES	
7 segment LED display	3 ½ digit (sampling rate of 5 times/sec)	
Indicator accuracy	≤ ± 2% F.S. ± 1 digit (ambient temperature: 25 ± 3°C)	
Indicator	green LED (OUT1), red LED (OUT2)	
Environment: Protection class	IP65	
Temperature	Operation: 0 ÷ 50°C	
	Storage: $-20 \div 60^{\circ}$ C (without condensation or freezing)	
- 1 .1 .1 .10		
Relative humidity	Operation/Storage: 35 ÷ 85% (without condensation)	
Withstand (Max.) voltage	1000 VAC in 1 min ((between case and lead wire)	
Insulation resistance	50MΩ min. (at 500VDC between case and lead wire)	
Vibration	Total amplitude 1.5 mm	
VIDIGUOII	10Hz-55Hz-10Hz scan for 1 minute	
	2 hours each direction of X, Y and Z	
Shock	980 m/s² (100G)	
	3 times each direction of X, Y and Z	
Changes due to temperature	\leq \pm 2% F.S. of detected pressure (25°C) within the operating temperature range	
Port size	G1/8 - M5	
Lead wire	Oil-resistance cable(0,15 mm²)	
Weight	About 105 g for the version with 2-meter lead wire About 71 g for the version with male connector	

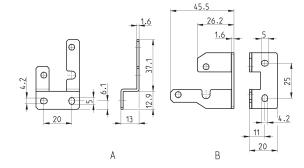


Mounting bracket Mod. SWCN-B



Supplied with:

- 4 fixing screws M4x5 ISO 724 (fine pitch)
- 1 fixing bracket for surface mounting (A)
- 1 fixing bracket for wall mounting (B)



Mod.

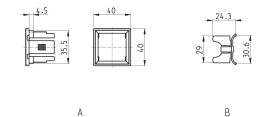
SWCN-B

Panel mounting set Mod. SWCN-F



Supplied with:

- 1 pressure switch holder (A)
- 2 panel mounting brackets (B)

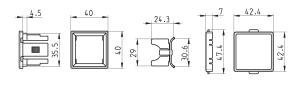


Mod. SWCN-F

Panel mounting set + transparent cover Mod. SWCN-FP



- Supplied with:
 1 pressure switch holder (A)
- 2 panel mounting brackets (B)
- 1 transparent cover (C)



C В

Α

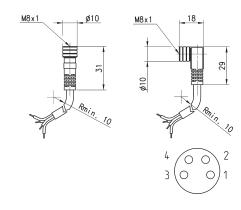
Mod. SWCN-FP

Circular M8 4-pole connectors, Female



With PU sheathing, non shielded cable. Protection class: IP65

Mod.	Type of connector	Cable length (m)
CS-DF04EG-E200	straight	2
CS-DF04EG-E500	straight	5
CS-DR04EG-E200	right angle (90 degrees)	2
CS-DR04EG-E500	right angle (90 degrees)	5

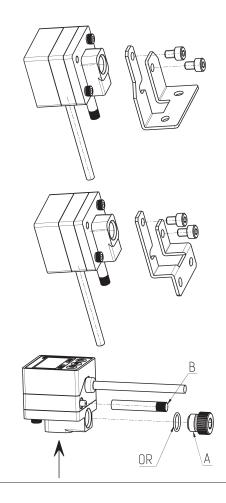




Example of mounting with bracket Mod. SWCN-B and standard accessories

A: ADDITIONAL POWER SUPPLY In case of use, please unscrew plug A from one side and mount it on the other one.

B: Use of the AIR FILTER TUBE to reach the IP 65 protection class.



Example of mounting with panel mounting set Mod. SWCN-F

- A = PANEL MOUNTING SET MOD. SWCN-F B = PRESSURE SWITCH MOD. SWCN-...
- C = PANEL

