

Griffco Valve Inc.

188 Creekside Dr Amherst, NY 14228 USA Phone: +1 716 835-0891 Fax: +1 716 835-0893 sales@griffcovalve.com www.griffcovalve.com



Griffco injection check valves are designed to ensure chemical feed systems inject into the center of a process stream for better mixing and to prevent corrosion along the process pipe. The check valve prevents the process fluid from going back up the chemical line. Robust construction ensures reliability in the rigorous service of municipal and industrial applications. Materials of construction include PVC, CPVC, PVDF, 316 SS, Alloy 20 and Hastelloy C. They are available in sizes 1/2", 3/4", 1", 1.5", and 2".

INJECTION VALVE


Features:

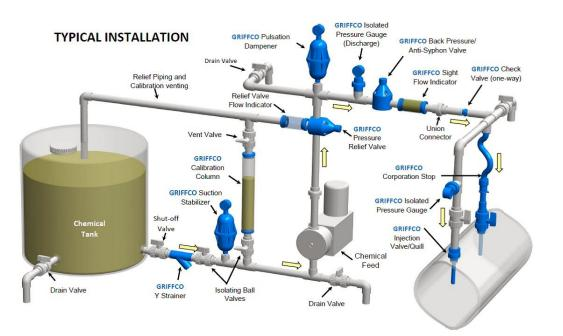
- High Reliability / Low Cost
- Robust, Machined Construction
- Comes Complete with Union
- Hastelloy C Spring
- Multiple Tip options
- Optional Chemical Line Drain
- Integrated Quill
- Wide Range of Materials

Operation:

Griffco injection valves are threaded into a process pipe or tank to deliver chemical to a desired application point. The integrated quill keeps the chemical off the wall of the tank or pipe and will ensure better mixing of the chemical with the process fluid. The ball check in the valve functions as a positive shut-off to ensure the process fluid does not go back up the chemical line. The union facilitates an easy connection between the valve and the chemical line.

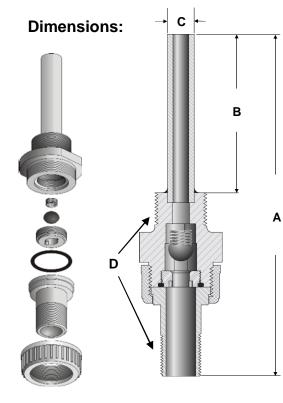
Sectional Drawing:





Technical Data:

Sizes: Model ICV	1/2", 3/4", 1", 1.5", and 2"
Connections:	Union – Threaded (Metal & Plastic) or Socket (Plastic Only)
Maximum Temperature: (°F)	Plastic: 140° ; Metal: 300°
Maximum Operating Pressure	Plastic: 250 psi ; Metal: 350 psi
Materials of Construction:	
Valve Ball / Spring	PTFE Ball / Hastelloy C Spring
O Ring	Standard: FKM (Viton®) Optional: EPDM
Union Nut	Standard: PVC for plastic valves. 316 SS for metal valves Optional: Others on Request
Valve Body	PVC, CPVC, PP, PVDF, 316 SS, A 20, Hast. C, Others on Request
Optional Injection Tip	Contact Factory for details



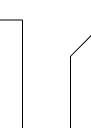
Sizes	A - Threaded (Metal & Plastic)	A - Socket (Plastic Only)	B * (Std)	С	Connections (D)
1⁄2"	8.25"	7"	4" *	0.6"	1⁄2"
3/4"	8.75"	7.5"	4" *	0.7"	³ ⁄4"
1"	8.75"	7.5"	4" *	0.9"	1"
1.5"	13.25"	11.25"	6" *	1.4"	1-1⁄2"
2"	13.5"	11.5"	6" *	1.9"	2"

*Standard length, optional lengths available up to 24"

Tip Configurations:

Flat (std)

Beveled



Note: standard configuration is:

- Flat tip
- Viton o-rings
- Male NPT threads

Quill	In.	mm	
Length			
5	5	125	
6 7	6	150	
	7	175	
8	8	200	
9	9	225	
10	10	250	
11	11	275	
12	12	300	
13	13	325	
14	14	350	
15	15	375	
16	16	400	
17	17	425	
18	18	450	
19	19	475	
20	20	500	
21	21	525	
22	22	550	
23	23	575	
24	24	600	

Product Codes for Ordering:

. . . .

ICV		
	1 2 3 4	
1 = Size	2 = Material	3 = Quill Length
050 - 1/2"	S - 316 SS	Blank - 4" (std ½"-1")
075 - 3/4"	A - Alloy 20	Blank - 6" (std 1.5"-2")
100 - 1"	C - Hastelloy C	
150 - 1.5"	P - PVC	(Others by request)
200 - 2"	K - PVDF	
	CP-CPVC	
	PP - Polypropylene)

4 = Options

Blank – Viton & Flat tip E – EPDM

- B BSPT threads
- S Socket Connection (Plastic only)
- SD Metric socket (Plastic only) TC – PTFE Coated Hast. C Spring
- L Beveled/angled
- Z Female Threaded Connection