

This V48-Mount lens is designed for large sensors up to 82 mm diagonal/length. It is characterized by an excellent imaging performance in a wide working distance range from 0.35 m to infinity. With optional V48 extension tubes and adapters it can be mounted to all common camera mounts. The robust mechanics and a special focus setting and locking mechanism ensures highest mechanical stability even in harsh environment.

#### Key features

- V48-Mount
- 82 mm image circle
- Large working distance range
- Compact and robust design

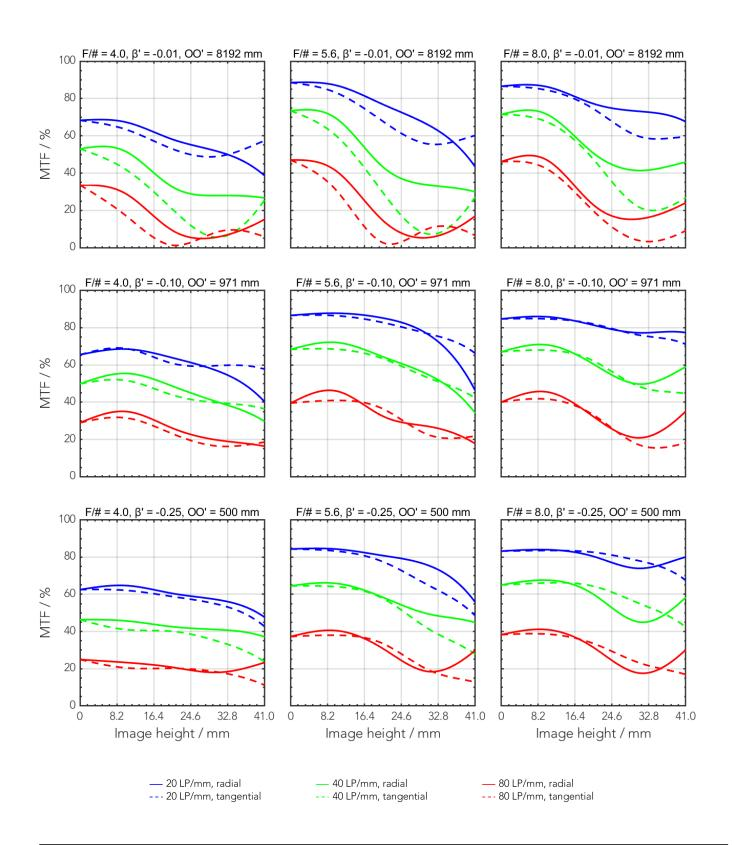
#### **Applications**

- Machine Vision
- AOI (Automated Optical Inspection)
- Web inspection
- Factory automation

Technical specifications	
Type [standard]	V48
ID [standard]	1086888
Interface	V48-Mount
Focal length [mm]	80
F/# range	F/4 F/16
Numerical aperture [object   image]	-   0.12
Max. sensor size [mm]	82
Max. angle of view [°]	30
Rec. magnification range	-0.25 0
Rec. working distance range [mm]	380 ∞
Max. mechanical focus travel [mm]	13.1
Filter thread [mm]	M43 x 0.75
Storage temperature [°C]	-25 +70
Net. weight [standard] [g]	204
Additional info	-
f'eff [mm]	80.34
SF [mm]	-57.92
S'F' [mm]	64.67
HH' [mm]	-1.81
ß'P	1.03
SEP [mm]	20.29
S'AP [mm]	-17.86
Σd [mm]	36.28

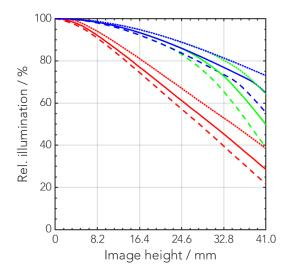


MTF charts						
Spectrum name	VIS					
Wavelengths [nm]	425	475	525	575	625	675
Rel. weights [%]	8	16	23	22	19	13



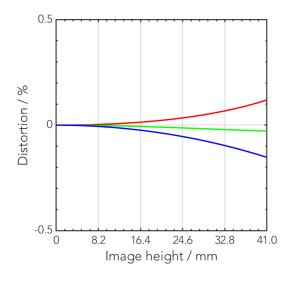


#### Rel. illumination vs. image height



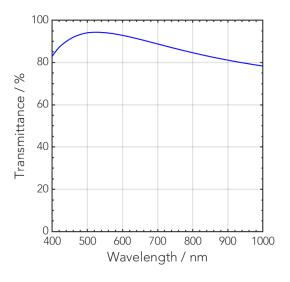
- F/# = 4.0,  $\beta$  = -0.01 - F/# = 5.6,  $\beta$  = -0.01 - F/# = 8.0,  $\beta$  = -0.10 - F/# = 4.0,  $\beta$  = -0.10 - F/# = 5.6,  $\beta$  = -0.10 - F/# = 8.0,  $\beta$  = -0.10 · F/# = 4.0,  $\beta$  = -0.25 · F/# = 5.6,  $\beta$  = -0.25 · F/# = 8.0,  $\beta$  = -0.25

#### Distortion vs. image height



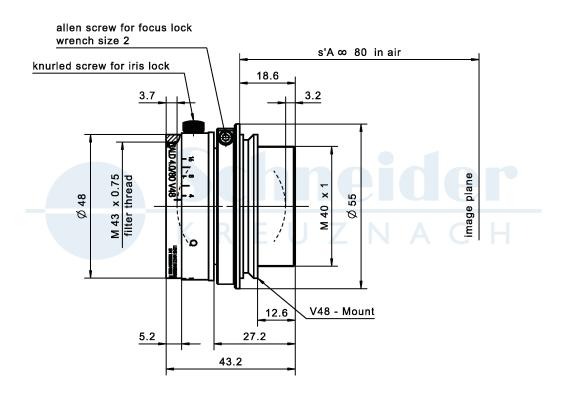
 $\beta' = -0.01$   $\beta' = -0.10$   $\beta' = -0.25$ 

#### Transmittance vs. wavelength





#### Technical drawings





Accessories	Mount	Eff. length	ID
Adapter	V48 / C-Mount	8.5 mm	1072650
	V48 / TFL-Mount	8.5 mm	1098492
	V48 / M42 x 0.75	8.5 mm	1072652
	V48 / M42 x 1	8.5 mm	1072660
	V48 / M58 x 0.75	10 mm	1072659
Extension tube	V48 / V48	10 mm	1072661
	V48 / V48	25 mm	1072651
	V48 / V48	50 mm	1072662



Annotation		
Focal length	Nominal focal length	
F/# range	Image space F-number range for infinity focus position	
Numerical aperture	Maximum real numerical aperture (depending on recommended magnification range either for infinity or respective fixed magnification)	
Max. sensor size	Image circle diameter	
Max. angle of view	Angle of view associated with maximum sensor size (depending on recommended magnification range either for infinity or respective fixed magnification)	
Rec. magnification range	Magnification range as recommended by Schneider-Kreuznach	
Rec. working distance range	Working distance, i.e. distance between object and first mechanical element associated with recommended magnification range	
Max. mechanical focus travel	Maximum possible movement of the lens from infinity position (depending o recommended magnification range either for infinity or respective fixed magnification)	
Net weight	weight of unpacked lens without lens cap	
f'eff	Effective focal length	
SF	Distance between vertex of first lens surface and object space focal point	
S'F'	Distance between vertex of last lens surface and image space focal point (back focal distance at infinity)	
 НН'	Distance between principal planes	
 β'Р	Pupil magnification (= exit pupil diameter / entrance pupil diameter)	
SEP	Distance between vertex of first lens surface and entrance pupil	
 S'AP	Distance between vertex of last lens surface and exit pupil	
Σ d	Distance between vertices of first and last lens surface	
s'A	Flange focal distance (in air) for infinite object distance (depending on recommended magnification range either for infinity or respective fixed magnification)	
Β'	Magnification (= image size / object size), negative value because image is inverted	
00'	Distance between object and image	

Unless otherwise stated all dimensions in this data sheet are in mm.